

Wyoming Game and Fish Department Informational Presentation



Conserving Wildlife, Serving People

Wyoming has a long history of conserving wildlife.

Here's a rundown of how that was manifested:







Increase In Trout

In a report to
Governor Warren,
Fish Commissioner
reports an increase in
trout.

1890

State Game Warden

Legislature authorizes two fish hatcheries and also makes the Fish Commissioner the State Game Warden. He deputizes county officials.

Low Populations

Last wild bison shot in Wyoming Territory. Antelope at levels near 5,000.

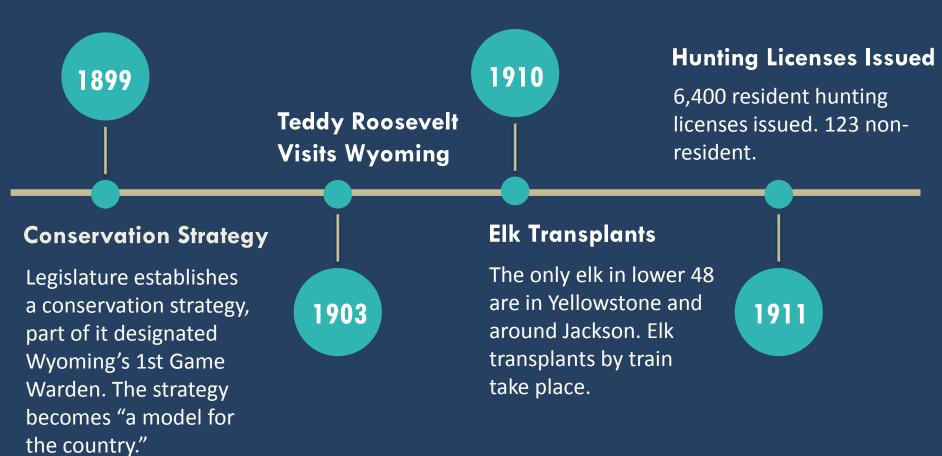
1890

Sportsmen Set the Bar

Same report: Sportsmen's clubs are curbing illegal take of fish and game. These clubs are biggest supporters of Commission's work.

1895







Generating Income

1911

non-resident hunters
from all over the world
are spending \$500,000
in Wyoming.

1921

Funding given to Game and Fish Commission

The Legislature turned over management of funding of Game and Fish to the Commission. The revenue from sportsmen then goes to Game and Fish Operating Fund.

Fishing License Costs \$1.00

1915

Wyoming Game and Fish Commission Est.

The Wyoming Game and Fish Commission was established by the Legislature


1937



Populations Restored

Over the last 100 years Wyoming has restored the population of elk, many fish species (cutthroat trout in particular), pronghorn (was down to 5,000), beaver, bison, mule deer and sage grouse.

Last 100 Years





Where we are Now — The short Version

Species of Fish and Wildlife in Wyoming

Work cooperatively to restore populations that are in decline

GAME AND FISH COMMISSION

- Sets quotas and seasons
- Establishes the budget
- Sets policies
- Provides oversight

125,000 + RESIDENT HUNTERS AND ANGLERS IN WYOMING

DOUBLE the national average per capita

Top 5 in hunting and angling in the Nation

WYOMING GAME AND FISH DEPARTMENT

- Stocks fish
- Enforces laws
- Conserves wildlife for the public and for sportsmen and sportswomen





SERVING PEOPLE

REVENUE SOURCES:

78% Customers (Hunters and Anglers)

9% Legislature

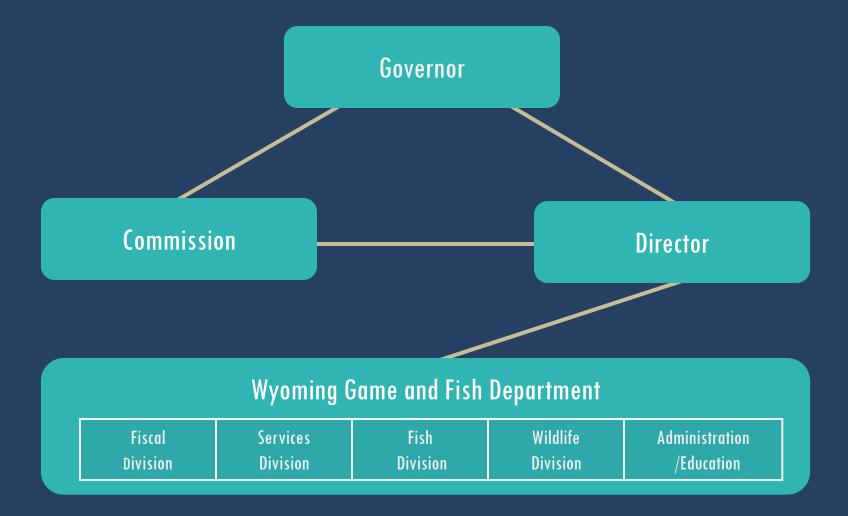
13% Other

DETAILS:

- While revenue now is dependent on license sales, we cannot manage wildlife to maximize revenue.
- License availability is largely determined by science and public input all based on resource availability.
- Customers influence allocation of license sales through public process. (large shareholder group)
- Most licenses fees are established by the Legislature.

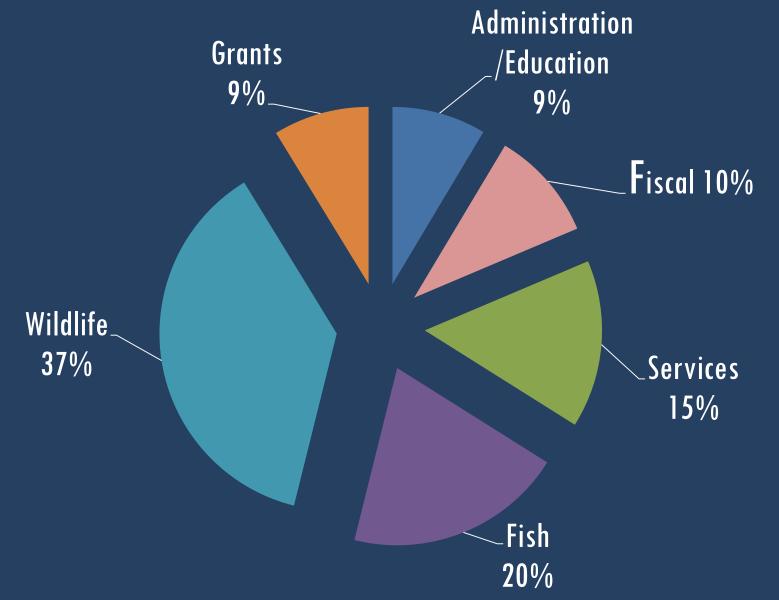


ORGANIZATIONAL CHART





STRUCTURE / BUDGET





ADMINISTRATION / EDUCATION

Administration/Education:

WY Game and Fish Commission

Administration

Wildlife Habitat Protection

Strategic Management

Personnel Management

Education

Information/Publications



ADMINISTRATION / EDUCATION GAME AND FISH COMMISSION



W.S. §23-1-Article 2 and 3

- 1. Promulgate, publish and enforce all rules and regulations governing hunting, fishing, boating and trapping within the framework of Wyoming Statutes.
- 2. Acquire lands and easements for management of fish and wildlife or for hunting and fishing.
- 3. Approve budgets and establish policy for Wyoming Game and Fish Department.
- 4. Supervise the protection, management and propagation of fish and wildlife.
- 5. Regulate or prohibit the importation of exotic wildlife.



ADMINISTRATION / EDUCATION



ADMINISTRATION

- Coordinate department activities
- Allocate department resources through Commissionapproved budget
- Coordinate and communicate with the Commission
- Provide for effective coordination and interaction with other entities including the Legislature
- Increasing public awareness
- Understanding public attitudes and values





VEHICLE FLEET BY CLASS



Class	2014	2013	2012	2011	2010
Sedan	5	5	9	8	10
Hatchback 4X4	11	11	12	16	0
Van, Mini 4X4	1	1	1	0	0
Compact Utility	15	15	17	8	12
Midsize Utility	5	5	5	8	10
Full Size Utility	3	3	3	5	6
4X2 Mid Size Pickup	1	1	1	0	0
4X4 Compact Pickup	2	0	0	1	2
4X4 Compact Extended Cab	8	8	8	6	5
4X4 1/2 Ton Pickup	45	45	68	71	86
4x4 1/2 Ton Extended Cab	79	70	59	46	40
4X4 3/4 Ton Pickup	54	54	105	117	151
4x4 3/4 Ton Extended Cab	116	110	84	28	18
1 Ton Pickup	3	3	3	3	5
2X2 1 1/2 Ton Pickup	1	1	1	0	0
1 Ton Diesel Pickup	25	25	29	30	31
Heavy Truck Class 5 - GVW 12,500	2	2	2	0	0
Heavy Truck Class 6 - GVW 19,501	2	2	2	5	3
Heavy Truck Class 8 - GVW 33,001	10	10	11	11	11
ATV'S	82	84	84	79	83
Snowmoblies	65	62	63	62	69
Boats	57	58	69	62	78
Total Vehicle Fleet	592	575	636	566	620



ADMINISTRATION / EDUCATION HABITAT POLICY AND PROTECTION



Reviews and evaluates proposed actions for their effects on wildlife and makes recommendations to minimize adverse impacts

Coordination and support for the Governor's Core Sage Grouse strategy

Communicates with field personnel; Governor's policy office; industry; and state, federal and private land mangers

Improved project location

Outcomes

- Reduced disturbance through project design
- Recommended mitigation practices



ADMINISTRATION / EDUCATION STRATEGIC MANAGEMENT



Survey research

Public meetings



Stakeholder processes





ADMINISTRATION / EDUCATION



EDUCATION

- Hunter and angler recruitment and retention
 - Forever Wild Families program
- Hunter Education
 - o W.S. 23-2-106
- Volunteer program
- Forever Wild
- Educator Resources








ADMINISTRATION / EDUCATION INFORMATION AND PUBLICATION



- Wyoming Wildlife Magazine
- Website
- Social Media
- Video and TV
- Media Relations
- Radio
- Print media







FISCAL DIVISION

Fiscal Division:

Administration

Licensing

General Accounting

Regional Office Management

Legislatively Required

Customer Service and Mailroom



FISCAL DIVISION ADMINISTRATION



- Budget development and monitoring
- Financial systems and fiscal policy and procedures
- Financial reporting and revenue projections
- Revenue deposits
- Fiscal Administration Includes:
 - Administration
 - Cashier





FISCAL DIVISION LICENSING



License Sales 830,000 issued annually

- Over-the-counter, specialized, and commercial license sales
- Boating Registration and AIS decals
- License selling agent administration
- Financial/statistical reporting license revenue
- Commissioner and Governor license issuance

License Draw 109,000 issued in 2013

- Allocate limited quota licenses
- Issue and maintain preference points
- Maintain 1.4 million customer records



FISCAL DIVISION GENERAL ACCOUNTING



- Accounts Payable
- Procurement
 - Purchasing
 - Uniforms
 - Fixed Assets
- Federal Aid and Grants
 - Federal funds management
 - Grants/contracts management





FISCAL DIVISION REGIONAL OFFICE MANAGEMENT



- Assist public with informational needs
- License sales
- Assist hunters and anglers with gaining access
- Manage regional office budgets
- Register boats and bear baits
- Assist department personnel





FISCAL DIVISION LEGISLATIVELY REQUIRED



- Landowner Coupons
- Law Enforcement Retirement
- Damage Claims
- Cost Allocation
- State Agency Law Enforcement Communication System (SALECS)





FISCAL DIVISION CUSTOMER SERVICE AND MAILROOM



- Process outgoing and incoming mail
 - Over 300,000 outgoing pieces per year
- Provide timely, accurate customer service via the telephone information center
 - 80,000+ calls per year



SERVICES DIVISION

Services Division:

Administration

Habitat Access & Maintenance

Property Rights

Game & Fish Forensic Laboratory

Information Technology (IT)

Conservation Engineering & Facilities



SERVICES DIVISION ADMINISTRATION



 Conserve and enhance wildlife habitat

Provide increased access for recreational opportunities

Provide technical support





SERVICES DIVISION HABITAT AND ACCESS MAINTENANCE



Manage Commission-owned lands and access areas

37 WHMAs (413,000 acres)

192 Public Access Areas

- Feedground maintenance
- Hatchery improvement projects
- Terrestrial and aquatic habitat projects





SERVICES DIVISION PROPERTY



Land conservation and acquisition for wildlife habitat and public access

- Administers and monitors
 Commission property rights
- Acquire property rights to:
 - Restore and conserve habitat
 - Provide public access and recreation





SERVICES DIVISION GAME AND FISH LABORATORY



Provides fish health, forensic and tooth aging services

- Legally mandated fish health inspections
- Disease diagnostics for department hatcheries
- Forensic analyses for law enforcement in suspected poaching cases
- Tooth aging of harvested big and trophy game






SERVICES DIVISION Information Technology (IT)



Manages all information technology, hardware, software and network services

- Operations and support
- Application development
- Geographic Information Systems (GIS)







SERVICES DIVISION CONSERVATION ENGINEERING AND FACILITIES



- Providing conservation engineering, drafting and survey services
- Boating access
- Capital facilities hatcheries, Cheyenne headquarters, regional offices, and WHMAs









FISH DIVISION AQUATIC HABITAT



Manage future fisheries by managing habitat today

- Aquatic Habitat Includes:
 - Regional Aquatic Habitat
 - Fish Passage
 - Water Management





FISH DIVISION FISHERIES MANAGEMENT



Provide for angling demands

- Conserve and enhance all aquatic resources through scientific management
- Fisheries Management Includes:
 - Regional Fisheries Management
 - Statewide Aquatic Assessment
 - Aquatic Invasive Species
 - 23-1-501(g), 23-4-Article 2



Boating Access



FISH DIVISION FISH CULTURE



Meet stocking demands for Wyoming fisheries

Fish Culture Includes:

- Spawning
- Rearing
- Stocking





WILDLIFE DIVISION

- Administration
- Terrestrial Wildlife Biologists
- **Terrestrial Wildlife Supervisors**
- Terrestrial Habitat Management
- Statewide Wildlife Management
- Sensitive Species
- Large Carnivore Program
- Feedgrounds
- Law Enforcement
- Bird Farms
- **Veterinary Services**
- **PLPW Access**
- Regional Info & Education




WILDLIFE DIVISION



ADMINISTRATION

Division responsibilities

- Management of terrestrial wildlife
- Wildlife law enforcement
- Research efforts
- Disease surveillance and management
- Human/wildlife conflicts
- Watercraft safety





WILDLIFE DIVISION TERRESTRIAL WILDLIFE BIOLOGISTS



- Manage for objective
- Disease surveillance and management
- Research efforts





WILDLIFE DIVISION TERRESTRIAL WILDLIFE SUPERVISORS



- Interaction with the public and landowners
- Coordination with federal agencies
- Equipment maintenance
- Administrative duties





WILDLIFE DIVISION TERRESTRIAL HABITAT MANAGEMENT



Maintain and enhance terrestrial wildlife habitats on private and public lands





WILDLIFE DIVISION STATEWIDE WILDLIFE MANAGEMENT



- Harvest surveys
- Management and conservation plans
- Statewide population data
- Coordinate monitoring and management of migratory game birds
- Technical advice and analysis





WILDLIFE DIVISION SENSITIVE SPECIES



- Manage and conserve Wyoming's nongame wildlife
 - Sensitive Species
 - Sage Grouse Management
 - State Wildlife Grant Projects





WILDLIFE DIVISION LARGE CARNIVORE PROGRAM



- Management
 - Develop management and conservation plans
 - Research
 - Coordination with other agencies
- Conflict
 - Investigate and resolve conflicts between people, their property and trophy game animals







WILDLIFE DIVISION FEEDGROUNDS



- 22 feedgrounds (National Elk Refuge not included)
- Began in 1937
- 13,000 -17,000 elk attend annually
- Average of 7,000 tons of hay fed annually





WILDLIFE DIVISION LAW ENFORCEMENT



- Enforce Title 23 and Title 41,
 Chapter 13 and other specified statutes
- Investigations
- Promulgate regulations
- Watercraft safety
- Administer Stop Poaching program
- Wildlife permitting





WILDLIFE DIVISION BIRD FARMS



- 2 Bird Farms (Sheridan 1937, Downer 1964)
 - Average of 31,000 birds released annually
 - Released on private and public lands









WILDLIFE DIVISION VETERINARY SERVICES



Thorne/Williams Wildlife Research Center at Sybille and Department Wildlife Disease Lab

- Disease diagnostics and research
- Chronic Wasting Disease
- Brucellosis
- Pneumonia in bighorn sheep
- Animal capture/translocation





WILDLIFE DIVISION



WALK-IN AREA

[Except on Designated Trails]

Hunting on this land is provided for your enjoyment Respect the Landowner

ACCESS

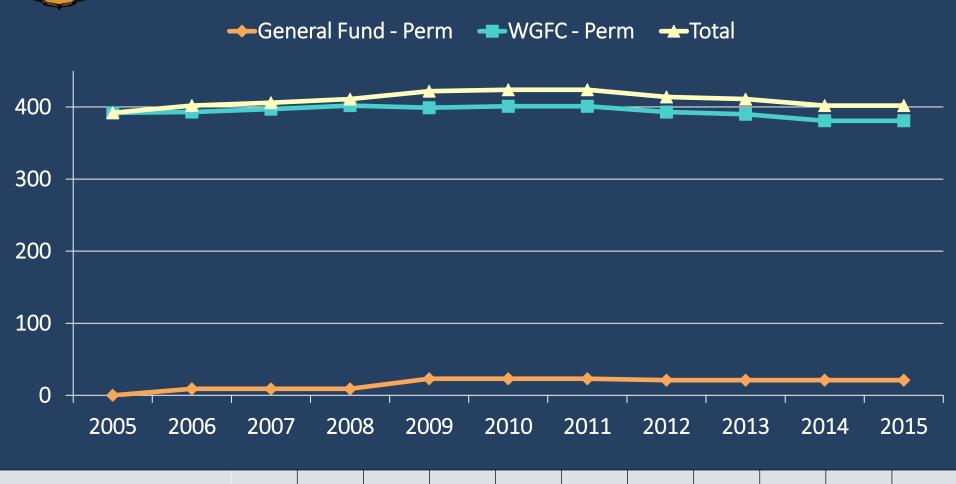
- Hunters and anglers benefit by having access to over 2.8 million private and public acres
- Hunter management areas
- Walk-in hunting/fishing areas
- Hunter Assistance Program
- Currently 691 landowners participating





PERMANENT POSITIONS





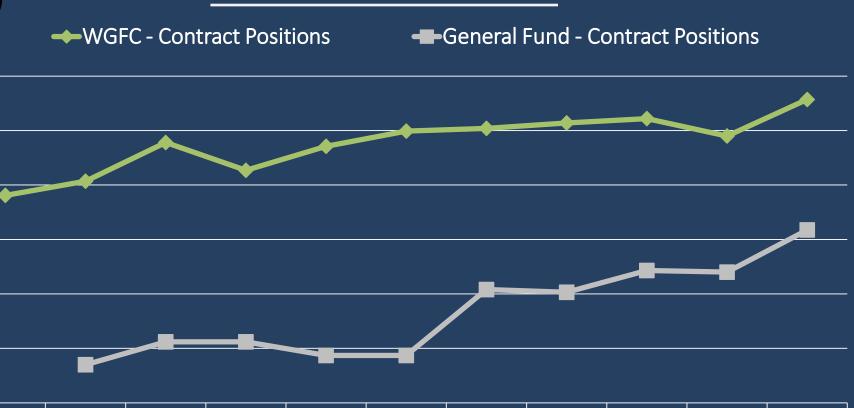
	2005	2006	2007	2008	2009	2010	2011	2012	2013	2014	2015
WGFC - Perm	392	393	397	402	399	401	401	393	390	381	381
General Fund - Perm	0	9	9	9	23	23	23	21	21	21	21

Total



CONTRACT POSITIONS





	2005	2006	2007	2008	2009	2010	2011	2012	2013	2014	2015
WGFC - Contract Positions	38.1	40.7	47.8	42.7	47.1	49.9	50.4	51.4	52.2	49.0	55.7
General Fund - Contract Positions		7.0	11.2	11.2	8.7	8.7	20.8	20.3	24.3	24.0	31.8
Total	38.1	47.7	59.0	53.9	55.8	58.6	71.2	71.7	76.5	73.0	87.5



FACILITIES

- Headquarters Office
- Regional Offices 8
- Hatcheries and Rearing Stations 10
- Patrol Cabins and Feeder Cabins 32
- Bird Farms $\frac{1}{2}$
- Warden Stations 52
- Feedgrounds 22
- Thorne/Williams Wildlife
 Research Center at Sybille







HUNTING & FISHING ACCESS WILDLIFE HABITAT MANAGEMENT AREAS

- Fee Title = 166,000 acres
- Easements = 21,200 acres
- Conservation Easements = 33,900 acres
- Federal Lands = 164,800 acres
- State Leases = 38,000 acres
- Lake Acres = 47,700
- Stream Miles = 383







HUNTING & FISHING THROUGH ACCESS YES

The Access Yes program is funded by donations from hunters and anglers who purchase licenses. Combined with funding from conservation stamps, this goes to landowners who want to give hunters and anglers access.

- Long-term easements.
- Walk-in areas.
- Hunter Management Areas. Must get permit from Game and Fish.

PLPW Access:

Hunting

2.8 million acres

Angling

98 stream miles

3,781 acres of lakes

Conserving Wildlife Serving People **Federal Mandates** Weather Development **Lack of Information Habitat Invasive Species Lawsuits** Miscommunication POIICY > **Predation ESA Listings** Resource Allocation Leadership Stakeholders Scientific Data Disease Infrastructure Willifa Management Day to day management with 55 agency, public and partners

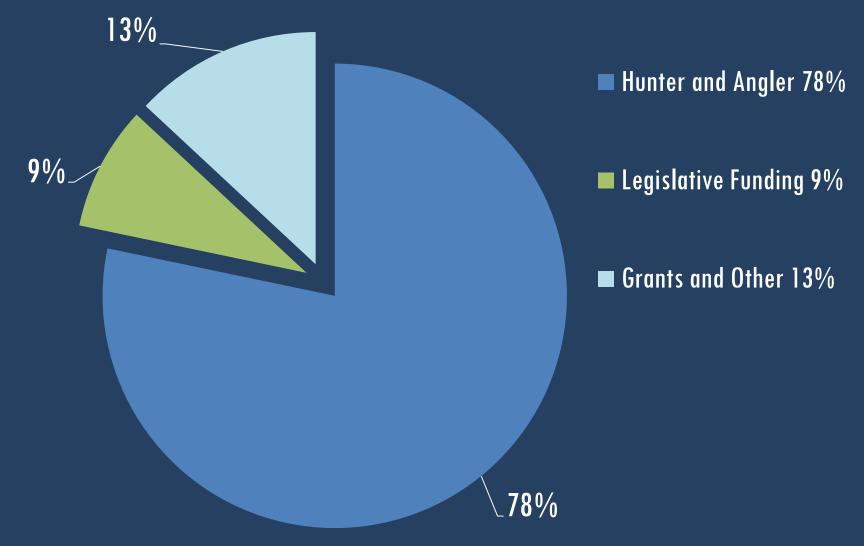


Wyoming Game and Fish Department Budget Overview



FUNDING SOURCES







FY16 Projected Revenues = Budget



		FY2016 Projected
Revenue Source	Wyoming Statute	<u>Amount</u>
Hunting & Fishing Licenses,	23-2-101, 104, 105,	
Preference Points, Application Fees	107, 201, 301	38,610,000
Conservation Stamps/Access Donations	23-1-603, 23-2-201(e)	1,740,000
Federal Aid(PR/DJ)/SWG	23-1-601	14,030,000
Other public/private grants	23-1-501	7,000,000
Interest – operations and trust	23-1-501	2,960,000
License recoupment	23-1-504	860,000
Boating registration	41-13-109	390,000
Other	23-1-501	460,000
General Fund	Biennial Appropriation	6,110,000
Game and Fish Operating Fund	23-1-501	9,330,000
Total Projected Revenue		81,490,000

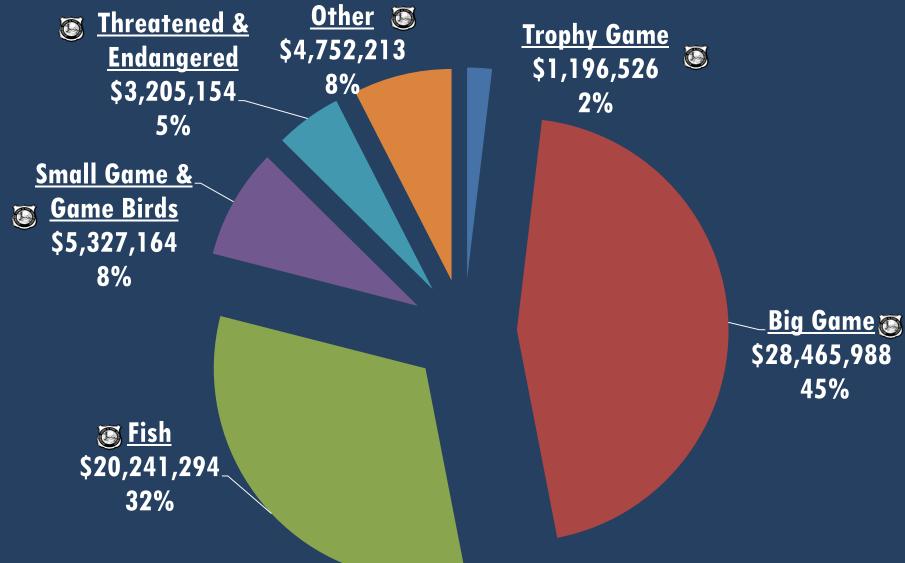


2013 RESIDENT AND NONRESIDENT HUNTING AND FISHING LICENSE SALES





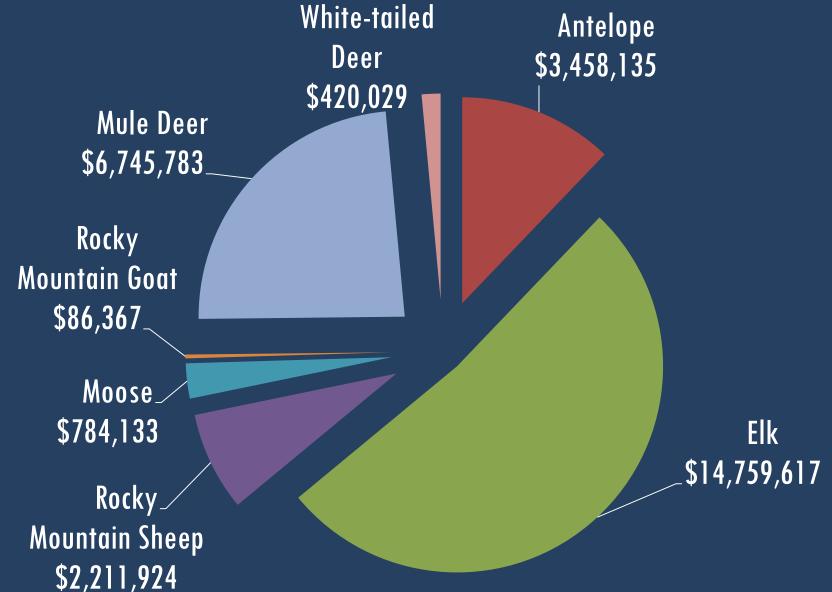
APPROXIMATE EXPENDITURES BY SPECIES





BIG GAME EXPENDITURES

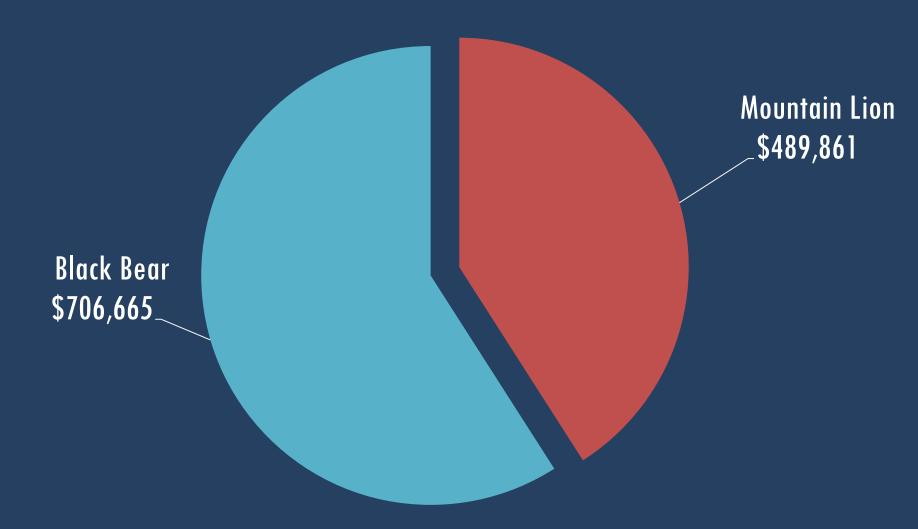






TROPHY GAME EXPENDITURES

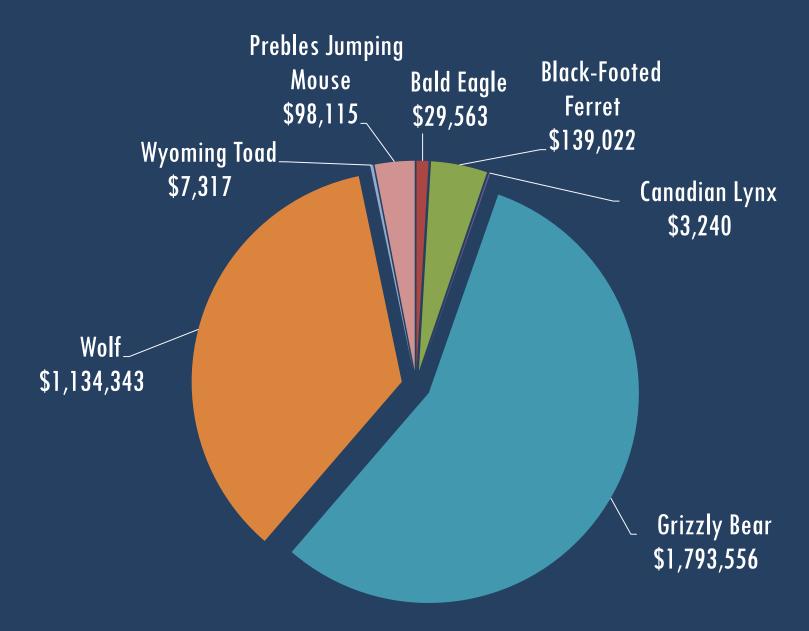






THREATENED AND ENDANGERED EXPENDITURES

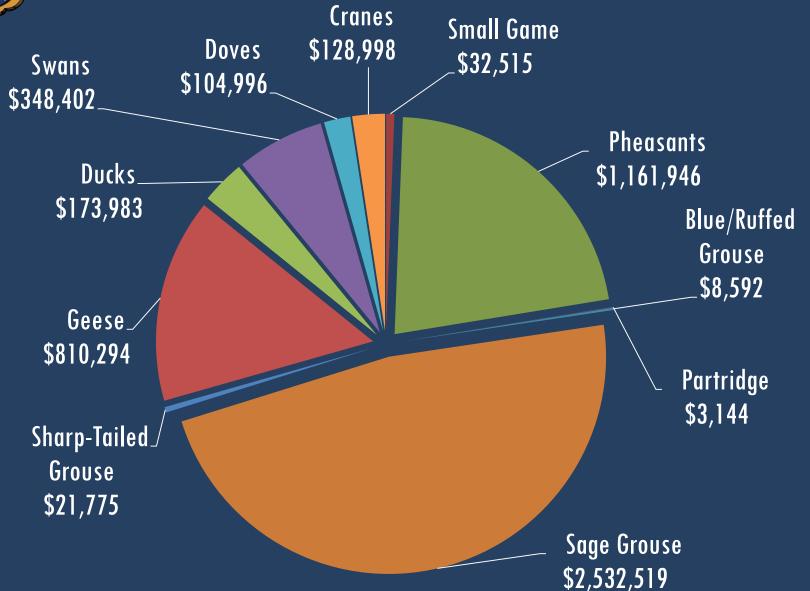






SMALL GAME & GAME BIRD EXPENDITURES








FISH EXPENDITURES

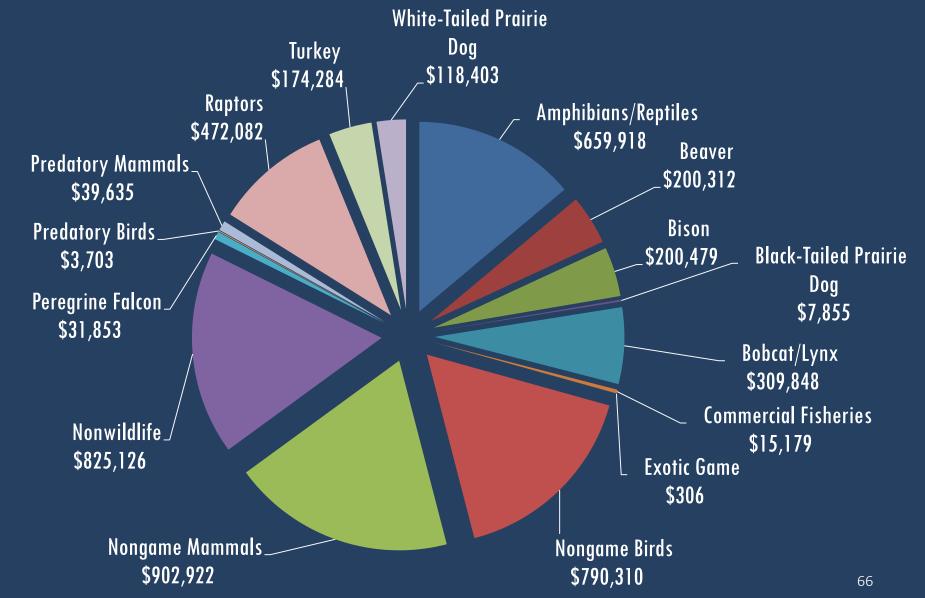






OTHER EXPENDITURES







5YR HISTORY OF COMMISSION BUDGET







Description:

Personnel and related costs

One-time projects and grants

Feedground

Fish / Aquatic Management

Hunter & Angler Access & Conservation Opportunities

Educational Publications & Programs

Technology Upgrades

Deferred Maintenance





Personnel and related costs	Reduction
Department-wide travel	45,000
Employee training	15,000
Wildlife Internships	10,500
TOTAL	70,500





One-time projects and grants	Reduction
Matching funds for grants	10,000
TOTAL	10,000

 Reduced funding for on-the-ground fish and wildlife habitat projects.





Feedground	Reduction
Contingency	350,000
TOTAL	350,000

• To address harsh winters and subsequent elk distribution.





Fish / Aquatic Management	Reduction
Upper Green River Creel Survey	91,000
Aquatic Habitat Management	27,880
TOTAL	118,880

- Eliminates survey to gauge angler use with available river access.
- Eliminates some low-water riparian habitat projects.





Property Acquisition	Reduction
Hunter and Angler access opportunities and habitat	
conservation	412,500
TOTAL	412,500





Educational Publications and Programs	Reduction
Youth TV program to encourage youth hunter/angler recruitment	300,000
Eliminate the fishing guide	10,100
Eliminate the supply of law books to hunter education classes	5,000
TOTAL	315,100





Technology Upgrades	Reduction
Reduce technological upgrades	77,693
TOTAL	77,693

Reduced the ability to keep current with changing and evolving technologies, eliminated mobile laptops for field personnel reducing their effectiveness, reduced the use of infrared camera use to apprehend wildlife violators.





Deferred Maintenance	Reduction
Facility maintenance/improvements	100,000
Habitat Access Area maintenance/improvements	89,926
Equipment replacement	104,783
Handicap access to community fishing pond	32,500
TOTAL	451,721





Description:

Personnel and related costs

Operating costs

One-time projects and grants

Deferred Maintenance

Fish Management

Public Hunting and Fishing Access

Educational Programs and Publications

Information and Technology

Research





Personnel and related costs	Reduction
Position vacancies	990,000
Employee training opportunities	150,000
Employee travel opportunities	46,000
TOTAL	1,186,000

- Reduction in full time personnel 3 frozen by the Governor, 9 vacated position will be kept vacant to meet budget goals
- Reduction in overtime and holiday pay decreased field or office presence for many employees
- Eliminates employee Leadership Development training opportunities
- Reduces out-of-state travel for coordination and training opportunities





Operating costs	Reduction
Supplies, equipment, travel, vehicles	1,322,000
TOTAL	1,322,000

- Fewer big game surveys, ground surveys, harvest checks
- Elimination of the Wyoming Hunting and Fishing Heritage Expo
- Eliminates funding for new hunter and angler access easements





One-time projects and grants	Reduction
On-the-ground fish and wildlife habitat projects and surveys	2,355,000
TOTAL	2,355,000

- Funding reductions for access easements, land acquisitions, onthe- ground fish and wildlife habitat projects, and fish and wildlife surveys.
- Eliminates grant contribution to the Wyoming Wildlife The Foundation
- Reduction in grant funding provided to nonprofit conservation organizations for wetland habitat enhancement and restoration work.





Deferred Maintenance	Reduction
Hatchery upgrades	463,000
Regional office maintenance and upkeep	241,000
Convenience facilities at Wildlife Habitat Management Areas	30,000
Postpone fence maintenance on Habitat Management Areas	22,000
TOTAL	2,355,000

- Equipment to improve oxygen supply for health and survival rate of fish.
- Reduction of funding for regional office maintenance including painting, fence replacement, window and door replacement, janitorial services and landscaping.
- Handicap parking pads for outhouses at Wick and Pennock Mountain Wildlife Habitat Management Areas were not built.
- Stack yard to protect hay on the South Park feedground were not built.





Fish Management	Reduction
Fish Stocking	67,000
Fish Passage Projects	44,000
TOTAL	111,000

- Reduce trout stocking in eight reservoirs by over 300,000 trout
- Reduce Kokanee Salmon stocking in Flaming Gorge by 300,000
- Reduction of funding to improve fish passage by eliminating or mitigating barriers





Public Hunting and Fishing Access	Reduction
Access easement reductions	350,000
TOTAL	350,000





Educational Programs and Publications	Reduction
Hunting and Fishing Walk-in-Area Atlas Printing	50,000
Educational Publications (Wild Times, Wildlife Calendar)	270,000
Department support of National Archery in the Schools	15,000
Department support of National Fishing in the Schools	15,000
Hunter recruitment and school educational supplies	5,000
TOTAL	355,000





Information and Technology	Reduction
Upgrades to hardware and software	188,000
TOTAL	188,000





Research	Reduction
Cooperative Research Unit Funding	115,000
TOTAL	115,000

Less research will be conducted to aid management decisions for issues such as population connectivity, habitat requirements, life-history, and energy impacts.



FYI5 BUDGET



7.4% INCREASE FROM FY14

- Payroll *
- 3% inflation support categories
- Deferred Maintenance Wick
- Hunter & Angler Access / Habitat
 Conservation –Horse Creek
- Forensic Lab *

* Legislatively approved



FYI6 BUDGET 6.36% INCREASE FROM FYI5



- Personnel Leadership Development program
- Deferred Maintenance vehicle fleet, facilities
- Cooperative Research
- Property Rights Acquisition game warden station, Ring Neck
- Boating Access
- Property Rights PLPW public access leases paid to landowners
- Wyoming Game & Fish Trust Fund habitat and education projects



HISTORY OF GENERAL FUND BUDGET







LEGISLATIVELY FUNDED PROGRAMS



90

Since 2005 the Wyoming Legislature has funded several programs.

Currently there are five:

- Sage Grouse Management
- Aquatic Invasive Species
- Wolf Management
- Veterinary Services
- Sensitive Species

Legislative Direction: Request funding for Grizzly Bear Management and Employee Health Insurance.

Legislature pays for 21 positions. Others come from Commission Budget.



HISTORY OF GENERAL FUND APPROPRIATIONS -



General Fund Program	2005-2006	2007-2008	2009-2010	2011-2012	2013-2014	2015-2016	Total
Sage Grouse Management	\$500,000	\$1,135,256	\$2,832,131	\$1,807,646	\$1,621,056	\$1,864,207	\$9,760,296
	40.040.550	40.055.400	40 ==0 00=	40 444 0 0 =	40.5== 400	40.005.405	440 505 400
Veterinary Services	\$2,018,570	\$2,866,483	\$3,758,205	\$3,411,327	\$3,677,408	\$3,805,495	\$19,537,488
Sensitive Species/							
NonGame (CWCS)			\$1,817,808	\$1,323,251	\$1,492,677	\$2,403,107	\$7,036,843
Wolf Management			\$1,115,095	\$777,769	\$608,099	\$1,470,527	\$3,971,490
Aquatic Invasive Species				\$2,470,190	\$2,947,117	\$2,682,045	\$8,099,352
Total	\$2,518,570	\$4,001,739	\$9,523,239	\$9,790,183	\$10,346,357	\$12,225,381	\$48,405,469



Positions by General Fund Program -



General Fund Program	
Sage Grouse Management	2
Veterinary Services	11
Sensitive Species/ NonGame (CWCS)	6
Wolf Management	1
Aquatic Invasive Species	1
Total General Fund Positions	21



WGFC SUPPORT FOR GENERAL FUND PROGRAMS

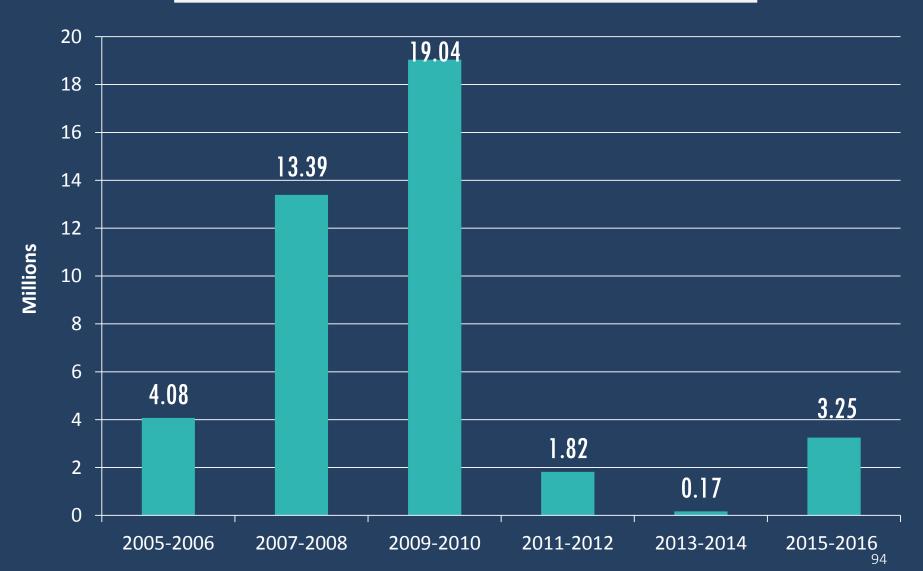
3 Year Average (FY12-FY14)	General Fund	WGFC Funds	Grant Funds	Total	WGFC % of Program	Grant % of Program	Total % of Program not General Funds
Sage Grouse							
Management	725,121	255,764	4,017	984,902	26%	0%	26%
Veterinary Services	1,609,178	276,312	285,129	2,170,619	13%	13%	26%
Sensitive Species (CWCS)	698,450	236,597	827,081	1,762,128	13%	47%	60%
Wolf Management	241,289	144,906	121,593	507,788	29%	24%	53%
Aquatic Invasive Species	1,031,941	205,063	30,029	1,267,033	16%	2%	18%
Total	4,305,979	1,118,642	1,267,849	6,692,469	17%	19%	36%



HISTORY OF GENERAL FUND CAPITAL



CONSTRUCTION APPROPRIATIONS

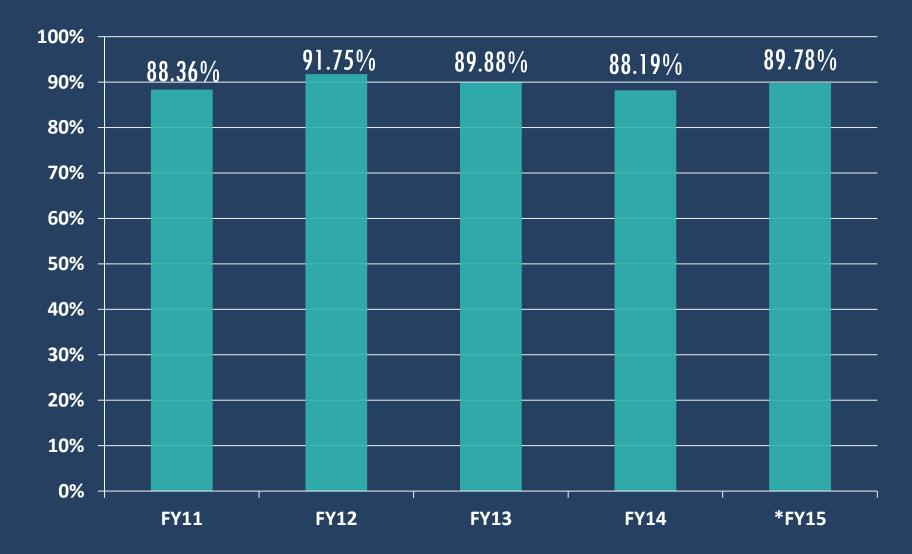


HISTORY OF GENERAL FUND CAPITAL CONSTRUCTION

Facility	2005-2006	2007-2008	2009-2010	2011-2012	2013-2014	2015-2016
Wigwam	950,000					
Dubois Hatchery	400,000					
Speas Rearing Station	1,950,000					
Facilities	775,000					
Speas Rearing Station		10,494,246				
Story Hatchery		2,619,831				
ADA Comfort Stations		180,000				
Handicapped Accessible Fishing		97,000				
Cheyenne Headquarters			14,521,322			
Ten Sleep Hatchery			4,517,000			
Cody Office Expansion				200,000		
Lander Office Remodel				250,000		
Dry Storage Units				90,000		
Wigwam Rearing Station				460,000		
ADA Comfort Stations				525,000		
Sommers and New Fork Public Access Areas				55,000		
Elk Fence Upgrade				242,000		
Bighorn Mountains Elk Fence Repair					125,000	
Sybille Research Facility Cold Storage					45,000	
Wildlife Forensic Pathology Lab						3000000
Horse Creek/ Wheeldon Elk Fence						50000
ADA Comfort Stations						200,000
Total	4,075,000	13,391,077	19,038,322	1,822,000	170,000	3,250,000



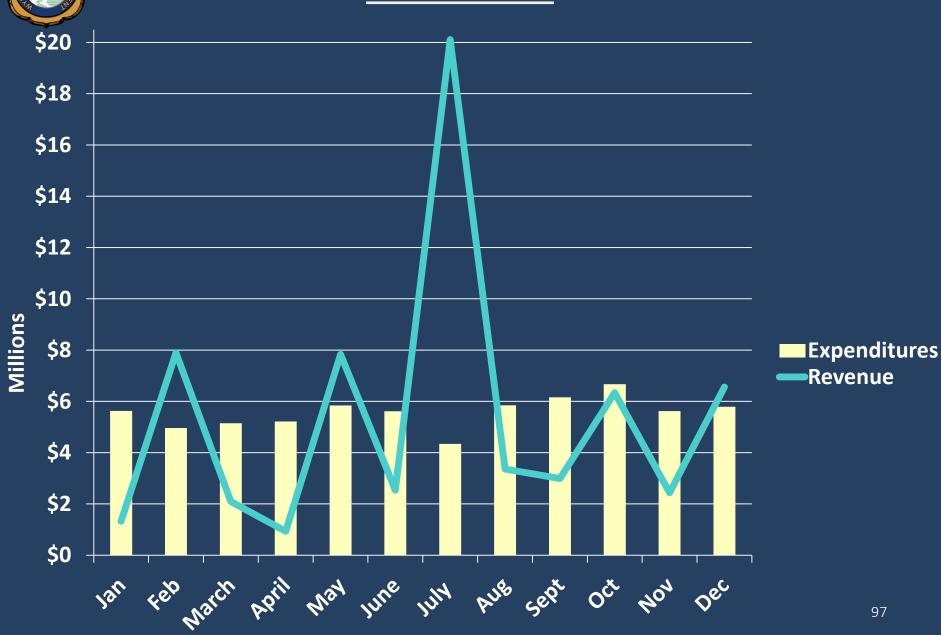
% OF TOTAL BUDGET EXPENDED





CASH FLOW







10 YEAR HISTORY OF REVENUE & EXPENDITURES



	FY06	FY07	FY08	FY09	FY10	FY11	FY12	FY13	FY14	FY15
	Actual									
Total Revenue										
Received	47,611,105	50,221,159	56,868,447	59,364,534	63,782,304	65,645,322	64,389,266	69,740,513	60,527,085	67,042,123
Total										
Expenditures	43,609,245	45,761,089	51,220,222	56,145,645	63,818,768	61,691,285	66,794,087	63,893,138	58,437,387	62,967,089